

. Gallery Reading: Materials Scripts - sheets - pens - whiteboard marker. Classroom • Groups - whole class - pair work. Organization Enhance students' reading comprehension. objectives Improve students' pronunciation and speaking fluency. Time 15 to 20 mins Give students a list of words to find their definitions. Hang on the wall some scripts which have the definitions of these words. • In pairs, ask them to find the definitions of the words and write them in the sheets. Write the correct answers on the board. • Ask them to memorize the words and limit the time for that. **Procedures** Divide them into pairs, one gives the definition of the word & the other says the word. Here, it is ok to help if your partner can't remember the word. Make a competition between groups by saying the meaning & asking them to say the word. • The group which gives the largest number of correct

Notes

Prepared by

O Aisha Al Harthi

words will be the winner.

Electronic learning

Materials

Worksheet - Edmodo programme - internet links.

Classroom Organization

* Groups - whole class - pair work.

objectives

- enhance Ss to search for the information.
- create the positive competition between Ss.
- support Ss to use electronic learning inside class.
- develop the learning process of students through multi-functional applications.

Time

10 to 15 mins

Procedures

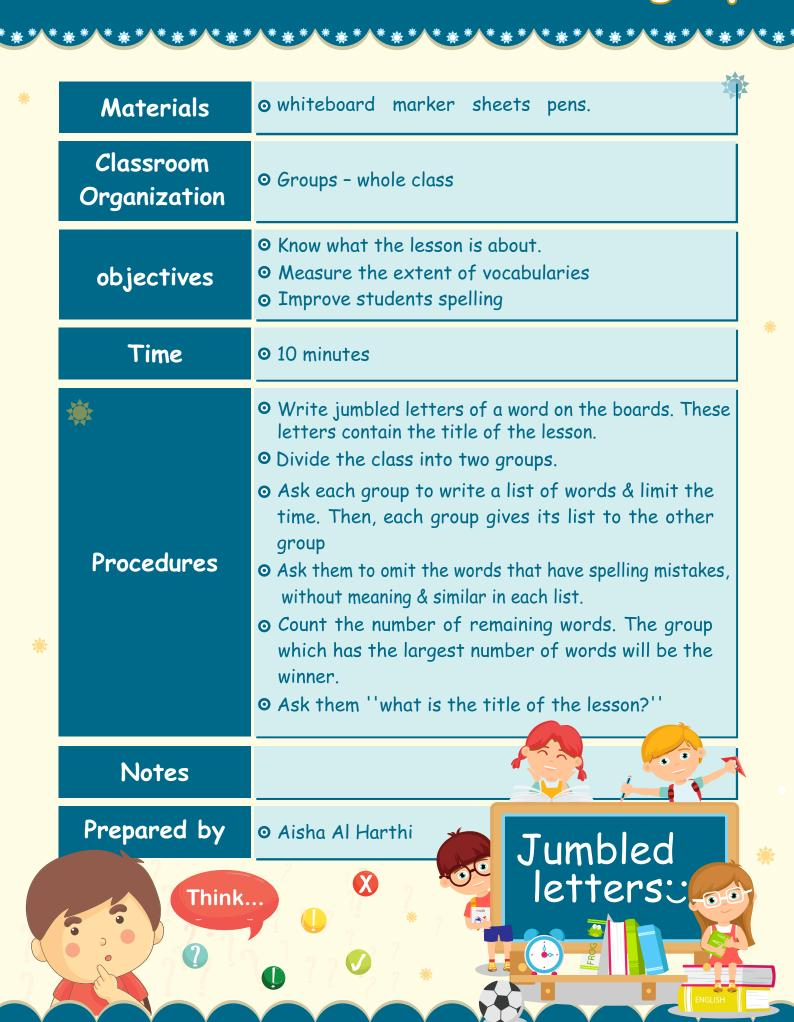
- * teacher sends some educational videos links to his/her students via Edmodo programme.
- teacher asks students to find answers for some important questions in groups or individually.
- * students spend 5 -10 minutes to find the answer for all questions.
- * students send their answers to the teacher through the same programme.
- * the teacher gives them the right answers and decides which group is the winner.
- 🔅 students rewrite the correct answer and save the project.

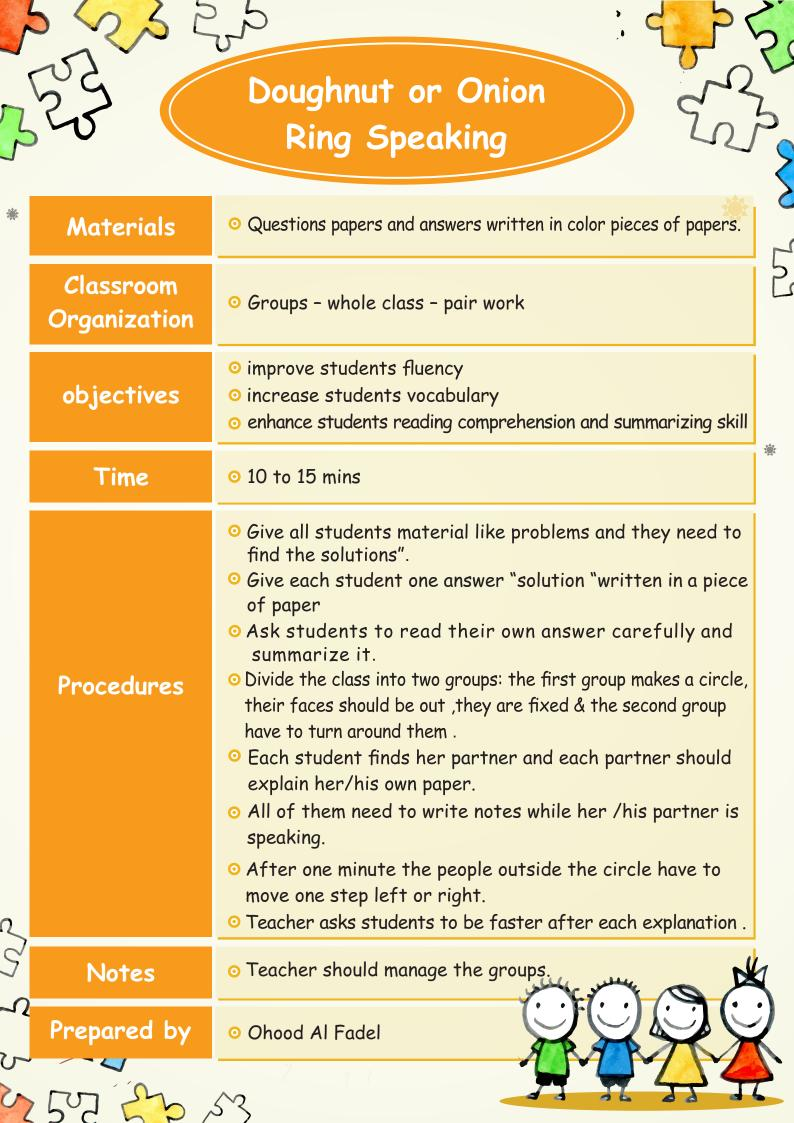
Notes

Prepared by

Ali Al Shahrani

Jumbled letters for warming-up





Discussion

Materials

Worksheet - whiteboard - color paper- data show internet

Classroom Organization

🔅 Groups - whole class - pair work.

objectives

🌞 To improve reading and speaking through a reading text.

Time

Procedures

- Divide the class into groups.
- * Each group will share a part of the text.
- 🤃 Each individual will read , write notes .(3 min)
- (3 min). Then he will discuss these notes with his group
- ★ In a discussion between the groups, They will share their notes about the text.(5min).
- The teacher will discuss main points in the class about the text and give a feedback .(4 min)

Notes

Prepared by

Hashim Al Saab



Hint listening

Materials	Worksheet - data show- internet	
Classroom Organization	⊙ Groups	
objectives	 Student will be able to listen correctly. 	*
Time	○ 10 to 15 mins	
Procedures	 Play the dialogue, ask the student to pay attention to the main topic. Ask the student to make notes while listening. To make a challenging atmosphere, the teacher will give some written notes about the dialogue, but not full words only the first letter from each words. Ask the student to complete the rest of the words by checking with each other. Correct with the whole class. 	
Notes		
Prepared by	Ahmed Jabbari	
		\\ \rightarrow \ri

Mix n' Mingle (Discussion)





Running dictation



Materials	Reading passage - questions on sheet paper
Classroom Organization	■ Reader – runner – writer
objectives	 Improve reading skill Enhance listening skill improve student spelling skimming
Time	■ 15 to 20 minutes
Procedures	 Teacher gives each student one role (reader - runner writer) Techer posts full passage on the walls Distribute another paper full of questions Explains to students the strategy or revises it again (reader, who stand beside the poster which sticks on the wall and try to find out the answers - writer ,who has the questions paper and, sit down away from the poster, write down the answers - runner, who runs between the reader and the writer in order to transfer the question to the reader and carry out the answer to the writer
Notes	play
Prepared by	Nada Al Rayies

- Improve other skills by using listening skill

Materials

Worksheet - audio - whiteboard - marker

Classroom Organization

• Groups - whole class - pair work

objectives

- Enhance students' listening comprehension of connected speech.
- Improve students' spelling.
- Improve students' pronunciation and speaking fluency

Time

• 15 to 20 mins

Procedures

- play the audio, have students listen and ask them to pay attention to words or expressions that are squished together / are connected.
- Provide students with the written main idea which is divided in pieces of paper, ask them to re-order it to complete the main idea correctly.
- Push them to challenge by giving them gap fill exercise on whiteboard, (you can make a competition between groups)
- Play the audio again and ask students to write as much as they can from what they hear of the audio.
- Correct with partner what they have written.
- Correct with the whole class. (if it is necessary).
- Ask students to repeat the expressions -

Notes

Prepared by

Mohammed Al Tarjami



Materials	➤ Worksheet - whiteboard - color paper
Classroom Organization	➤ Groups - whole class - pair work
objectives	➤ To teach reading.
Time	▶ 10 to 15 mins
Procedures	 Divide the class into pairs. On the walls of the class, the teacher will attach some papers. Each paper has a paragraph and all the paragraphs are related to one topic. Then he will hand out question paper to each pair of students. All the papers have the same questions. The students will be given time to compete walking around the class reading the paragraphs and answering the questions. The teacher will discuss with the class about the text and give a feedback. (4 min). The teacher will check their answers and check which team is the winner.
Notes	
Prepared by	► Hashim Al Saab

Speaking activity

Materials

Pieces of papers.

Classroom Organization

Groups - pair work.

objectives

• improve students' fluency.

increase students' vocabulary

Time

5 to 10 mins



- written question e.g. (thing you did yesterday... something you can't stand ...etc.)
 - put pieces on the group table.
 - Each student takes one paper and ask the question to his partner next to him.

• Circulate some pieces of papers which have some

• After one minute, students have to change their partners in the same group.

Procedures

Notes

You can do this activity after grammar lesson to enhance what students learnt from the lesson.

Prepared by

Mohammed Al Tarjami

S-S-R Strategy (sustain silent reading)



Materials	
Classroom Organization	Groups - whole class - pair work
objectives	 To improve reading and speaking through reading a text. To support free reading. To improve student vocabulary and expressions. To improve speaking.
Time	
Procedures	 Ask students to bring any book or text which written in English. The students will have 8 minutes of free reading. In pairs the students will share notes about what they have read. (3 min) Each one will change his partner and again will share comments about reading with new partner. (3 min) The teacher will ask about the most interesting book or text that have been read by the students.
Notes	
Prepared by	• Hashim Al Saab
*	

Listening for gist & details



Whiteboard - audio-marker - Worksheet

Classroom Organization

Groups - whole class - pair work.

objectives

- Enhance students' listening comprehension through giving the gist idea about what they hear then give the details.
- Tmprove students spelling.
- # 10 to 15 mins

- play the audio, have students listen and ask them to get the general idea of what they hear.
- ask them to summarize what they hear in one sentence
- 🌣 let them discuss what they wrote in pairs.

Procedures

- write a gist sentence with some gaps then ask them to guess the missing words-phrases and you can make a competition between groups.
- 🌣 give them a worksheet with some questions.
- Play the audio again and ask students to listen carefully to get the details e.g. (numbers -personal details descriptions what happened).
- 🌣 ask them to write without spelling mistakes
- let them share their answers in groups
- Correct with the whole class. (if it is necessary)

Notes

Prepared by

Aisha Al Harthi





Speaking activity (onion ring)



Materials

No materials

Classroom Organization

Groups - pair work

objectives

mprove students' fluency

increase students' vocabulary

Time

5 to 10 mins

Procedures

ask students to make two circles, one inside another one, with connected hands, and with opposite faces.

ask students to speak with one who is in front of you e.g. students can introduce themselves... or teacher should prepare the questions.

after one or two minutes, students have to move (only the outer circle + one place to the left) and face another one to practice the exercise with.

Notes

You can do this activity after grammar lesson to make the students internalize the grammar they have learned or for speaking to different people.

Prepared by

Mohammed Al Tarjami



Jigsaw listening

Materials

★ Worksheet - whiteboard - data show - internet

Classroom Organization

★ whole class - pair work

objectives

* improve students' listening

Time

★ 10 to 15 mins

Procedures

- teacher have already prepared question (gap fill) for two models A & B.
- \star the questions are for the same script, but the gaps are different between the two models (A & B).
- \star circulate the worksheet and ask students to do a pair work (A & B).
- * have students read the question.
- \bigstar tell students to listen only for the first time.
- \bigstar have students listen and answer in the same time.
- play the audio three or four times (according to their level).
- * ask students to check their answers with his partner.

Notes

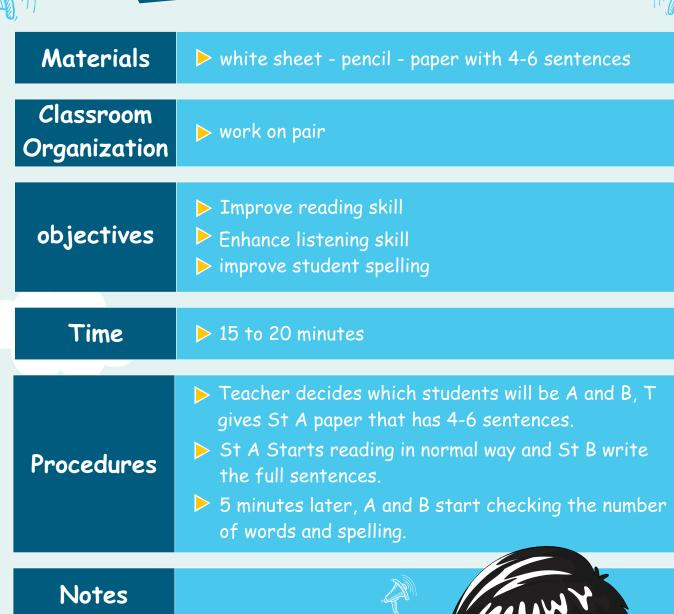
You can make the three or four models

Prepared by

★ Mohammed Al Tarjami



improve writing through listening



Nada AL Rayies



Prepared by





Materials

Sheets - Pens

Classroom Organization

Individual work - group work

objectives

- Improve students' writing.
- Improve students' listening.
- Improve students' speaking.
- Practice using grammar & vocabulary

Time

10 minutes

Procedures



- The teacher reads a short text on a certain topic to the class who just listen.
- The teacher reads the text again, and the students take notes.
- In groups, the students discuss then reconstruct the text.

Notes

Prepared by

Aisha Al Harthi